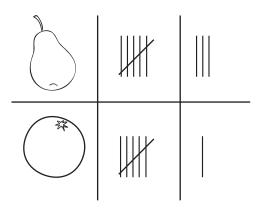
VOCABULARY CARDS

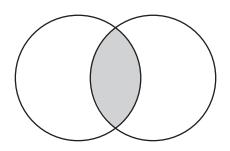
EL SUPPORT LESSON PLAN: INTRODUCTION TO CHARTS AND DIAGRAMS

chart



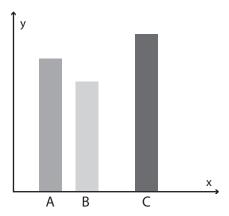
a sheet that gives information in the form of a table or graph

diagram



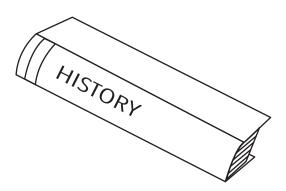
a drawing or plan that shows how something has different parts or how the parts work together

graph



a visual way to show the connection between two or more variables

nonfiction



text that is true and usually gives information

VOCABULARY CARDS

EL SUPPORT LESSON PLAN: INTRODUCTION TO CHARTS AND DIAGRAMS

text feature	
bullet points	
bullet points	
bullet points	
isual pieces of a text that help organize the information ———————	
	l I
	· I