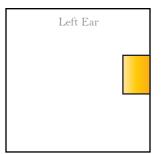
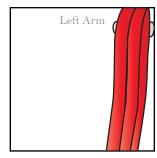
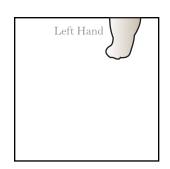
## Red Robot Multiplication Squares

First, solve the problems below. In each answer box you will find the body part name that goes with your answer. Then cut out and arrange the body part squares from left to right, starting with the lowest number and ending with the highest to make your own robot. Your robot should be 3 squares wide by 4 squares tall. You can paste your final robot on another piece of paper.







4 × 5	3 ×2	1 × 5	7 × 5
Left Hand	Head 5	Left Ear	Left Foot
× 7 Upper Torso	× 6  Lower Torso	$rac{ imes 7}{ ext{Right Ear}}$	× 4  Left Arm
8 × 5	4 × 8	5 × 3	6 × 8
Legs	Right Hand	Right Arm	Right Foot



