
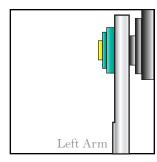
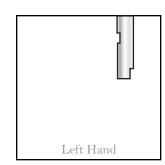
Orange Robot Multiplication Squares

First, solve the problems below. In each answer box you will find the body part name that goes with your answer. Then cut out and arrange the body part squares from left to right, starting with the lowest number and ending with the highest to make your own robot. Your robot should be 3 squares wide by 4 squares tall. You can paste your final robot on another piece of paper.







1 × 9	7 × 2	8 × 3	2 × 9
Head	Left Arm	Left Hand	Right Arm
$\frac{\times 7}{}$	$\frac{\times 3}{}$	$\frac{\cancel{\times} 7}{}$	× 6
Right Foot	Right Ear	Legs	Left Foot
5 × 5	$\frac{1}{\times 4}$	9 × 3	3 × 5
Lower Torso	Left Ear	Right Hand	Upper Torso

