
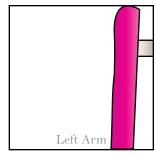
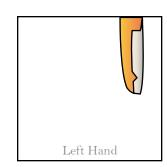
## Pink Robot Multiplication Squares

First, solve the problems below. In each answer box you will find the body part name that goes with your answer. Then cut out and arrange the body part squares from left to right, starting with the lowest number and ending with the highest to make your own robot. Your robot should be 3 squares wide by 4 squares tall. You can paste your final robot on another piece of paper.







3	4	6	1
×4	$\times 7$	$\times 7$	$\times 5$
Left Arm	Left Hand	Right Hand	Left Earring
5	6	7	3
× 5	<b>×</b> 8	× 5	× 2
	<del></del>	<del></del>	<del></del>
Right Arm	Left Foot	Lower Torso	Head
4	8	6	2
× 2	× 7	<b>×</b> 9	<b>×</b> 9
Right Earring	Right Foot	Legs	Upper Torso

