

## St GRADE

CISK

Dack

Could

Clay

Read and succeed!

Each

first

Great

how

#### **Table of Contents**

#### **Reading: Phonics to Vocabulary**

Short "a" Sound

Long "a" Sound

Short "e" Sound

Long "e" Sound

Short "i" Sound

Long "i" Sound

Short "o" Sound

Long "o" Sound

Short "u" Sound

Long "u" Sound

Alphabetical Animals

Alphabetical Places

Feelings Word Search

Autumn Word Search

Thanksgiving Word Search

Color the Rhyming Sight Words #1

Color the Rhyming Sight Words #2

Color the Rhyming Sight Words #3

Word Search Sight Words #1

Word Search Sight Words #2

Word Search Sight Words #3

Word Search Sight Words #4

Word Search Sight Words #5

Word Search Sight Words #6

Word Search Sight Words #7

Word Search Sight Words #8

Word Search Sight Words #9

Word Search Sight Words #10


Letter Roll Reading Game

Sight Words Bingo: 1st Grade

Certificate of Completion

## Short "a" Sound

Say the word for each picture. Circle the pictures that have a **short a** sound.



Can	you	think	ot	anoth	ner	word	with	the	short	a	SOUI	nd

## Long "a" Sound

Say the word for each picture. Circle the pictures that have a **long a** sound.



## Short "e" Sound

Say the word for each picture. Circle the pictures that have a **short e** sound.



## Long "e" Sound


Say the word for each picture. Circle the pictures that have a **long e** sound.



Can you	ı think of	f another	word	with	the	long	<b>e</b> sc	und?

## Short "i" Sound


Say the word for each picture. Circle the pictures that have a **short i** sound.



Can	you	think	of	anot	her	word	with	the	short	SOU	nd?

## Long "i" Sound


Say the word for each picture. Circle the pictures that have a **long i** sound.



Can you think of another word with the **long i** sound?

### Short "o" Sound

Say the word for each picture. Circle the pictures that have a **short o** sound.



Can you think of another word with the **short o** sound?

## Long "o" Sound

Say the word for each picture. Circle the pictures that have a **long o** sound.



## Short "u" Sound


Say the word for each picture. Circle the pictures that have a **short u** sound.



Can you	think of	another	word	with	the	short	U	sound

## Long "u" Sound

Say the word for each picture. Circle the pictures that have a **long u** sound.



## Alphabetical Animals

Cut out the words at the bottom of the page and paste them next to the numbers in alphabetical order.



1. 6.

2. 7.

3. 8.

4. 9.

5. 10.





  - 

kangaroo
cat
turtle
armadillo
panda



## Alphabetical Places

Cut out the words at the bottom of the page and paste them next to the numbers in alphabetical order.



1. 6.

2. 7.

3. 8.

4. 9.

5. 10.



restaurant
airport
grocery store
laundromat

diner
shopping mall
post office
bakery
gym



## Feelings Word Search

**HOW ARE YOU FEELING?** 

Find and circle all of the words in the list below.





**Z**. R ANGRYG H R QN L T E X C I T E D A T H S U R P R I E D D C B E R F H G D 0 N E Y C A U H L K M B D L

HAPPY
SAD
SHY
TIRED
EXCITED




GLAD
PROUD
CALM
SURPRISED
ANGRY

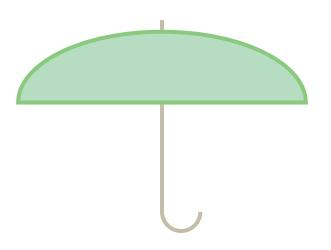
## Autumn Word Search

IT'S BACK-TO-SCHOOL TIME!

Find and circle all of the words in the list below.



FALL
LEAF
RAKE
RAIN
UMBRELLA




PUMPKIN TURKEY CORN SCARF COLORS

## Thanksgiving Word Search

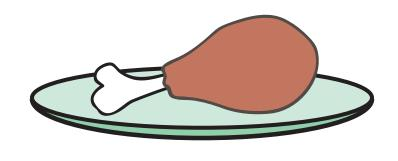
**GATHER 'ROUND THE TABLE!** 

Find and circle all of the words in the list below.



ZKCQN S T E 0 P J L L G H A R S B E N M R D T G F N D I A N R I K F E A S S S C E M H C 0 L F 0

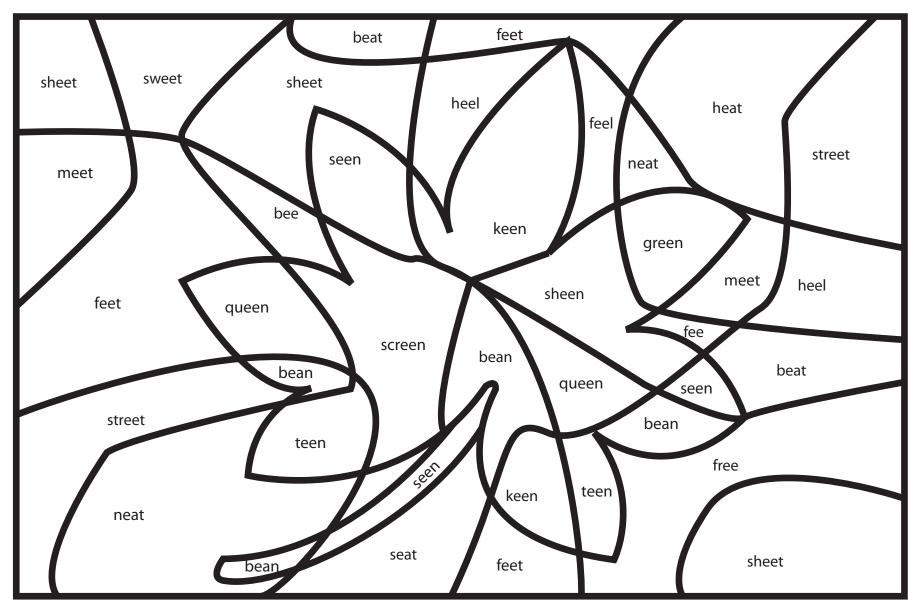
FEAST
TURKEY
GRAVY
CORN
PIE



PILGRIMS
INDIANS
COLONY
THANKS
HARVEST

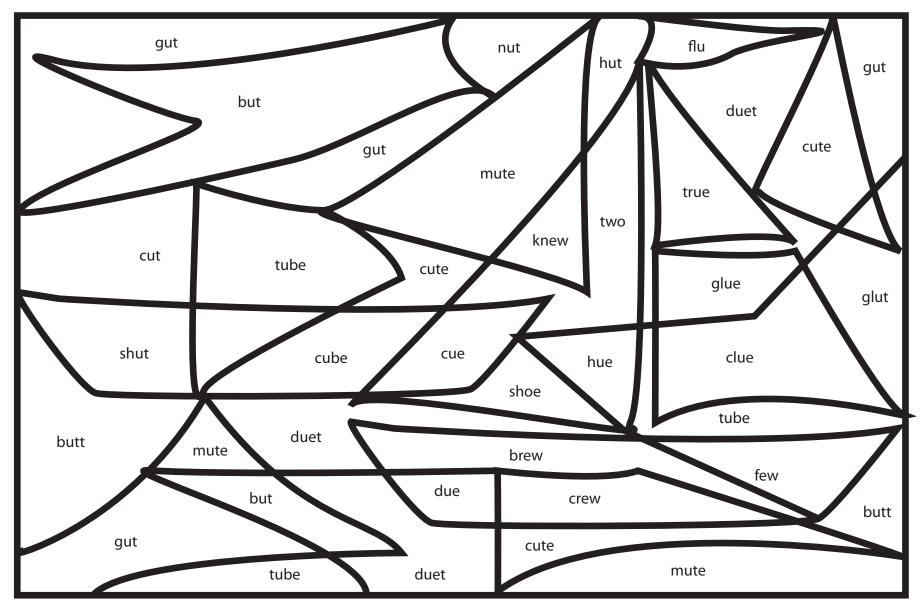
#### Color the Rhyming Sight Words

Color in green each area that rhymes with the word green. What do you find?



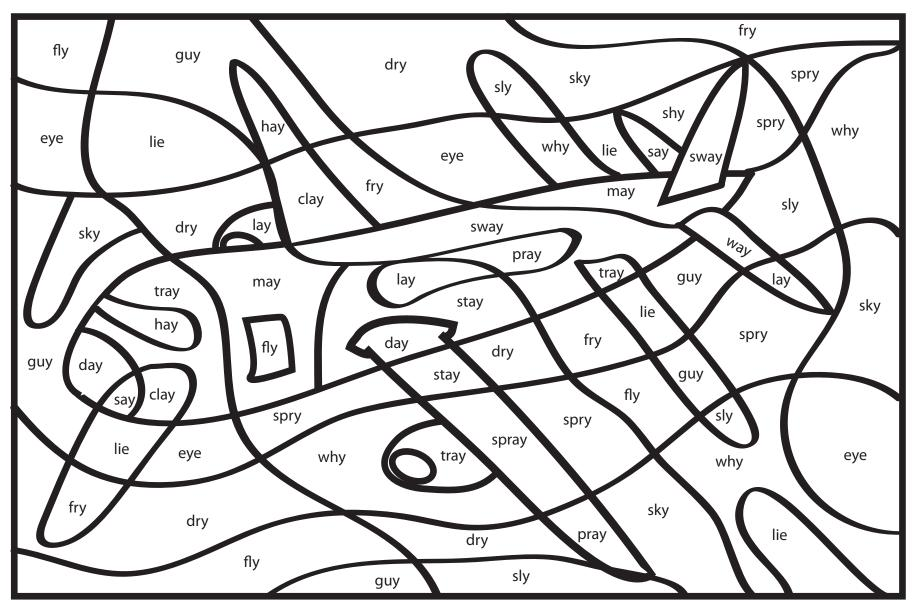
#### Color the Rhyming Sight Words

Color in blue each area that rhymes with the word **blue**. What do you find?



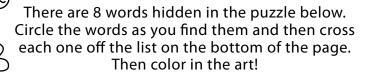
#### Color the Rhyming Sight Words

Color in red each area that rhymes with the word **play**. What do you find?



#### Word Search Co.









a S a a m a n 0 k e k S k e

about after again another any ask






 $\bigcirc$ 

#### Word Search

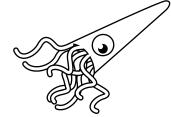
Sight Words BACK-EACH

There are 9 words hidden in the puzzle below. Circle the words as you find them and then cross each one off the list on the bottom of the page.

Then color in the art!



k a t S a a e e S e S a a C a a a n e C d m a U 0 00 S e b a S n k S q S a S a



0

0

0

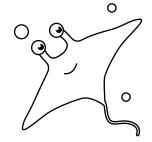
back boy

because by could

0


been day before each

0



#### Sight Words EVERY-GREAT

There are 8 words hidden in the puzzle below. Circle the words as you find them and then cross each one off the list on the bottom of the page. Then color in the art!




е	V	p	S	a	S	k	U	g	i	V	е
٧	0	U	a	f	i	r	S	T.		a	b
е	t	g	r	е	٧	t	a	n	S	b	1
r	U	r	C	a	h	a	S	a	T.	f	е
у	C	е	0	T.	n		d	0	m	U	a
S	d	a	U	f			a	a	C	n	g
0	g	Ť.	h	i			<b>g</b>	a	c m n	n	S
t	0	k	е	n	a		0	X	n	У	е
									У		
f	r	0	m	k	е	n	n	S	е	a	W
S	0	m	a	S	a	C	g	r	е	d	n
_	_								m		
			_								



every find first funny give

going

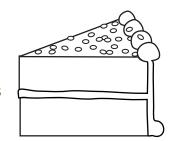
from great



Sight Words HAD-JUST

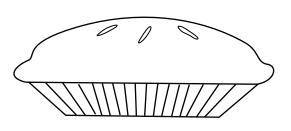
There are 8 words hidden in the puzzle below. Circle the words as you find them and then cross each one off the list on the bottom of the page.

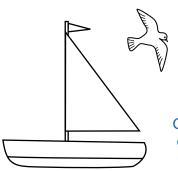
Then color in the art!



b e a a S U O ŀ e e 0 X h d a k e a e h S C e b U S

had hers how if high jump house just






Sight Words KEEP-MANY

There are 8 words hidden in the puzzle below. Circle the words as you find them and then cross each one off the list on the bottom of the page.


Then color in the art!



S S e a k e e p 0 a e n a a b g S a U d a C u a e r C S h 0 X d a e e a e n g e h S u C e S a m 0



keep kind know learn live long man many






#### Sight Words MAY-OTHER



There are 8 words hidden in the puzzle below. Circle the words as you find them and then cross each one off the list on the bottom of the page.


Then color in the art!




p m e m O a m a 0 a b u a m e n p e



may more much nice now old only or other






#### Sight Words OVER-THAN

There are 8 words hidden in the puzzle below. Circle the words as you find them and then cross each one off the list on the bottom of the page.

Then color in the art!




U S m g m r a e a e S m g a U u e a u m e h g e d a a 0 b b m a e a u S




over right

people should

put some rain than






Sight Words THANK-USE


There are 8 words hidden in the puzzle below. Circle the words as you find them and then cross each one off the list on the bottom of the page.

Then color in the art!



e a m e a e S e 0 n k a a e e






thank these

their thing

them think


then use




#### Sight Words VERY-WHERE

There are 8 words hidden in the puzzle below. Circle the words as you find them and then cross each one off the list on the bottom of the page.

Then color in the art!




S 0 a S 0 a k a e S u e 0 n a a e

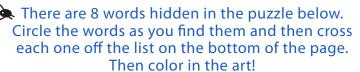



very went walk were

want when way where




Sight Words WHICH-YOURS






a a a m u a k a r p m e a d g e S 0



which word work would write year your yours








- **1.** Have a grown-up cut out and put all the dice together. Cut out the lists below for each player to write their words on.
- 2. Each player takes a turn tossing the four consonant dice and two vowel dice and then writes down all the words they can make using some or all the letters they roll.
- 3. Each word counts as a point. If a player can't make a word, their turn is over and the next player rolls the dice.
- 4. After each player has rolled 8 times, the winner is the one with the most points.

PLAYER 1 WORDS	PLAYER 2 WORDS	PLAYER 3 WORDS	PLAYER 4 WORDS
1	1	l (	l i L i
1	1		· · ·
	·		
	1		l   
	1	!	
	1	l (	l i
		<u> </u>	
i i			· · ·
-	1	· · · · · · · · · · · · · · · · · · ·	<del></del>
	1	! i	l i
1			
	1		· · ·
1	1	l i Li	l i L i
		· · · · · · · · · · · · · · · · · · ·	l i
	1		
	1		
1	1 1	l i Li	l i L i
- 1	1	l 1	
			<u> </u>
i i	T T		
	1	· · · · · · · · · · · · · · · · · · ·	
1	1	l i	l i
			· ·
i	1		· · ·
1	1	<del>                                </del>	
OTAL:	TOTAL:	TOTAL:	TOTAL:
1	1	Contract of the Contract of th	to i





Have a grown-up cut out and put all the dice together.



Fold on the dotted lines.

#### TIP:

If a letter has an underline, it's right side up. If a letter has a line on top of it, it's upside down!



Fold on the dotted lines.





Have a grown-up cut out and put all the dice together.

# dr sn

Fold on the dotted lines.

#### TIP:

If a letter has an underline, it's right side up.

If a letter has a line on top of it, it's upside down!



## b Z

Fold on the dotted lines.





- **1.** Have a grown-up help you cut out the game pieces and call out cards on pages 8 and 9. Be careful not cut up the Bingo boards on pages 1 through 4.
- 2. When a word gets called and it matches the same word on one of the boards, the player can cover it with a game piece.
- 3. When a player covers a line of words from top to bottom, across or diagonally, he or she can yell out "Bingo" and wins!

how	many	ask
live	Free Space!	when
than	back	day



- **1.** Have a grown-up help you cut out the game pieces and call out cards on pages 8 and 9. Be careful not cut up the Bingo boards on pages 1 through 4.
- 2. When a word gets called and it matches the same word on one of the boards, the player can cover it with a game piece.
- 3. When a player covers a line of words from top to bottom, across or diagonally, he or she can yell out "Bingo" and wins!

also	their	been
some	Free space!	would
could	about	again



- **1.** Have a grown-up help you cut out the game pieces and call out cards on pages 8 and 9. Be careful not cut up the Bingo boards on pages 1 through 4.
- 2. When a word gets called and it matches the same word on one of the boards, the player can cover it with a game piece.
- 3. When a player covers a line of words from top to bottom, across or diagonally, he or she can yell out "Bingo" and wins!

had		great
work	Free space!	thank
high	each	man



- 1. Have a grown-up help you cut out the game pieces and call out cards on pages 8 and 9. Be careful not cut up the Bingo boards on pages 1 through 4.
- 2. When a word gets called and it matches the same word on one of the boards, the player can cover it with a game piece.
- 3. When a player covers a line of words from top to bottom, across or diagonally, he or she can yell out "Bingo" and wins!

hers	which	learn
long	Free space!	right
house	may	every

## Sight Words Bingo Ist Grade Call-out Cards Page 1



Cut these sight word cards out and place in a pile to use as call-outs for the Bingo game.

how	their	about
could	many	been
when	also	again
day	live	some
where	ask	back
	than	. – – – – – – – – –


## Sight Words Bingo St Grade Page 2



Cut these sight word cards out and place in a pile to use as call-outs for the Bingo game.

learn	great	which
before	thank	house
work	man	long
dny	each	hers
right	high	may
had	by	every

Out these game pieces out and use to cover the sight words that have been called.



## Sight Words Bingo (Game Pieces 2) Game Pieces 2

O Cut these game pieces out and use to cover the sight words that have been called.

