Dynamite Descriptions



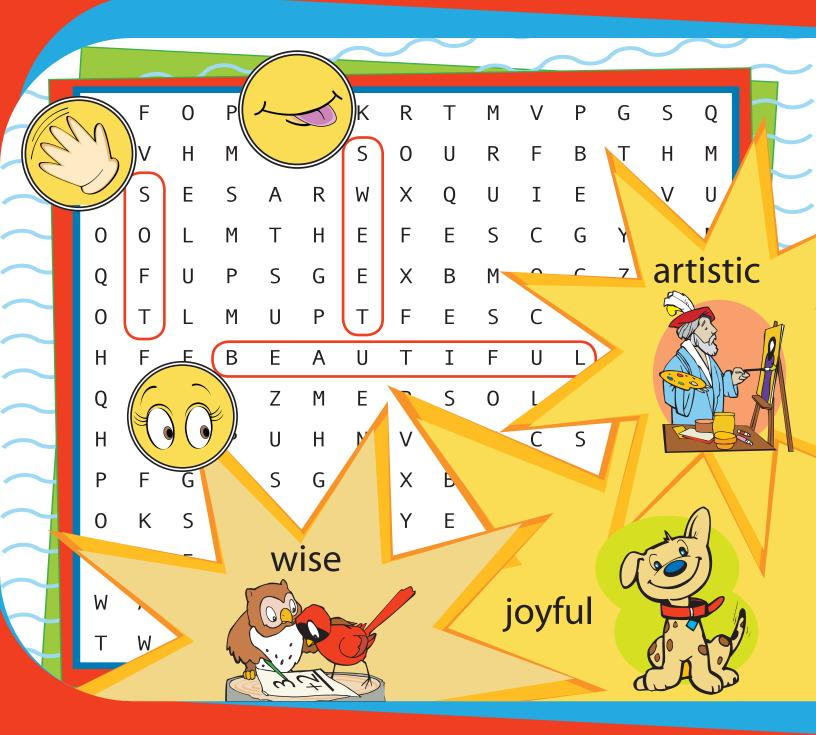


Table of Contents

Dynamite Descriptions

Sensory Words Adding Adjectives: Taste Adding Adjectives: Touch Adding Adjectives: Sight Adding Adjectives: Sound Adding Adjectives: Smell Fun Adjectives Adjectives Maze Home Run Adjectives Friendly Adjectives Complimentary Adjective Jumble Adjectives Word Search Adjectives All About Me **Adjective Acrostics** Sentence Dress-Up Adding Details With Adjectives Adjective Crossword Puzzle Adjective Word Scramble Silly Story Hyperbole 101 Captain Hyperbole Your Exciting Time

Certificate of Completion

Sensory Words

Good writers use sensory words, which describe something according to one or more of the five senses—how something tastes, smells, feels, sounds, or looks.

DIRECTIONS:

Sort each sensory word according to the sense to which it relates and write it on the correct list.

bitter	bright	cloudy	fishy	flower	ry hard	loud
~~	glowing	pretty	quiet	rotte	n salty	~~~
silent	slimy	smooth	soft	sour	stinky	sweet
				(M)		
	Tas	ste	,		Touc	h
Sight	:		Soun	d		Smell

Adding Adjectives: Taste

DIRECTIONS:

Choose adjectives from the box to complete the sentences. Then describe the items at the bottom of the page using adjectives.

bitter cold creamy crispy greasy hot juicy

salty sour spicy sweet tasty warm

EXAMPLE:

My aunt made a <u>yummy</u> cake.

1. The lion ate some	meat.
2. The butter was	·
3. The	milk made Sam choke.
4. I had a	sandwich for lunch.
5. The insects liked to eat the	vegetables.
6. The cook made a	dish for the king.
7. We never have	fruit for dinner.
8. I finished my	popcorn and then drank a drink.
9. Our tacos were	and
10. Leah didn't like the	pie because it was
Write an adjective to descri	ibe each noun.
11 apple 12	eggs
1/4 51770 15	cheese 16 soda

Adding Adjectives: Touch

bumpy cold dry fuzzy hard hot silky slimy

smooth soft squishy sticky warm

DIRECTIONS:

Choose an adjective from the box to complete each sentence.

EXAMPLE:

We went into the cool room.

1. Todd fell into the	mud.		
2. The sidewalk is	in the summer.		
3. Katie will wear her	dress to the party.		
4. My dog's nose is	·		
5. The	kittens played with the toy.		
6. Her hands were	·		
7. The	_ bear climbed a tree.		
8. After it rains, I like to play in the _	and		garden.
9. My favorite blanket is	and	•	
10. We walked on the	and	ice.	
Write an adjective to describe e	ach noun.		
11 sand 12	frog 13 wind		
14 cloth 15	chair 16 floor		

Adding Adjectives: Sight

DIRECTIONS:

Choose an adjective from the box to complete each sentence.

EXAMPLE:

The volcano was covered in **black** smoke.

CO	1		cracked			
1.	The		dog neede	d a bath.		

2. John gave m	e a	glass.			
3. My		sister drove the car.			
4. Sarah saw a	rah saw a elephant at the zoo.				
5. The boy lool	ked through the	windo	ow.		
6. I bought a		flower at the store.			
7. A		light shone far away.			
8. Jane has		and	hair.		
9. The		pig lived in a	pen.		
10. The		cowboy rode a	horse.		
Write an adj	ective to descr	ibe each noun.			
11	cup 12	cat 13 truck			
14	house 15	ball 16 tree			

Adding Adjectives: Sound

booming buzzing crashing howling

loud popping ringing screaming silent

DIRECTIONS:

Complete complete each sentence by writing in an adjective. Use the word bank to help you.

EXAMPLE:

She petted the purring kitten.

banging

creaky

1. A	wind blew through the field.	
2. We visited the	town.	
3. The	ghost went down the hall.	
4. Nell answered the	telephone.	
5. The	insect flew out of the house.	
6. Carl closed the	door.	
7. The	children wanted more cake.	
8. We heard the	waves and	thunder during the storm.
9. The	and	_ night scared them.
10. The carnival had	and	fireworks on the holiday.
Write an adjective to describ	e each noun.	
11 bells 12	baby 13 window	
14 wolf 15	clock 16 pan	

hushed

squeaky

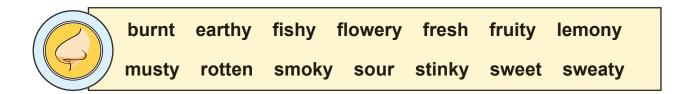
Adding Adjectives: Smell

DIRECTIONS:

Complete each sentence by writing adjectives. Use the word bank to help you. Think about which adjectives work best for each sentence. There may be more than one.

EXAMPLE:

The <u>perfumed</u> poodle won the prize.



1. Joe took out the	trash.	
2. The	soccer player walked	home.
3. We climbed into the	attic.	
4. The air at the beach was	·	
5. The farmer picked the	ca	rrots.
6. Her	perfume filled the roo	om.
7. The wind blew a	smell int	to the yard.
8. The and	d	trees were a nice place for a picnic
9. The closet was full of	and	clothes.
10. Zack's	and	feet were on my chair.
Write an adjective to describe o	each noun.	
11 bread 12	roses 13	potatoes
1/1 pig 15	house 16	marden



An adjective is a word that describes a noun.

EXAMPLE:

Jeffrey was excited to go to the party.

The word excited is an adjective. It describes the noun, Jeffrey.

DIRECTIONS:

In each sentence, circle the adjective that describes the underlined noun.

- 1. The sly cheetah was able to sneak around the hyena.
- 2. The cute teddy bear was given to the winner of the game.
- 3. Ruth wanted to get out of the boring movie.
- 4. Jim was unexpected, but there was plenty of room at the table for him.
- 5. Cold weather is the best time to drink cocoa.
- 6. We fill the vases with blooming flowers from our garden.
- 7. Mary walked quickly to the nearby park.

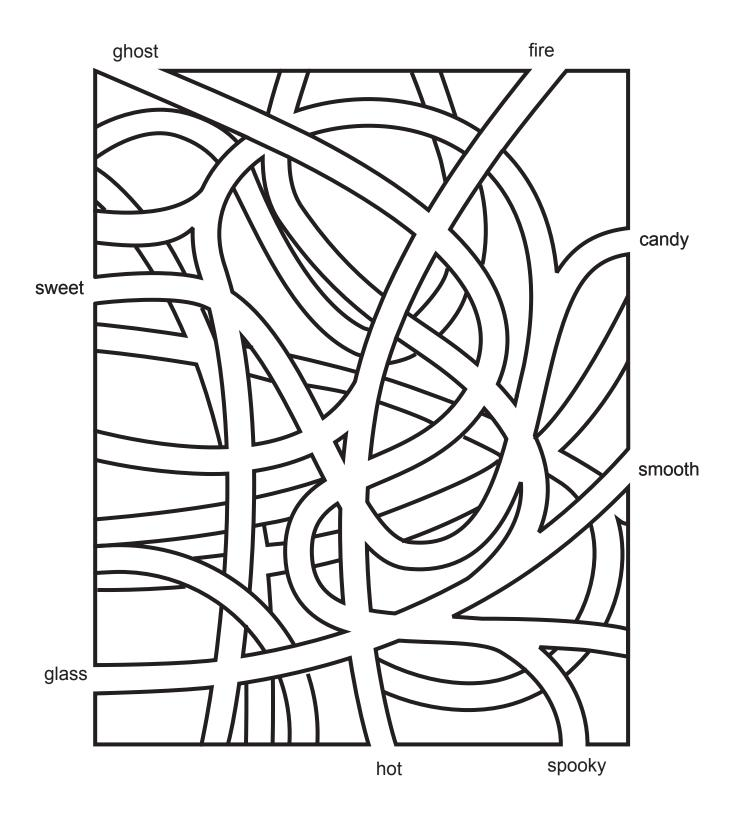
DIRECTIONS:

Circle the adjective in each sentence. Underline the noun that it describes.

- 8. Simon made yummy cookies last night.
- 9. During sunset at the beach, the sky is colorful.
- 10. William is the quickest of all the runners.
- 11. The puppy on the left is smaller than the one on the right.
- 12. Paul and Timmy stayed away from the dangerous side of the mountain.
- 13. The salsa we had yesterday was spicy.
- 14. Our garden has green insects that eat plants.

Adjectives Maze

Find a matching adjective for each noun in the maze. Use different colors to make each path.



Home Run Adjectives

DIRECTIONS:

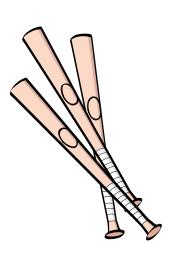
Circle the adjective in each sentence. Underline the noun that it describes.

EXAMPLE:

The white ball flew over the fence.

In this example, the word "white" is an adjective. It describes the noun, "ball.' Note: There may be more than one adjective in a sentence.

- 1. We went to an exciting baseball game on Saturday.
- 2. The stadium was filled with happy fans.
- 3. The stadium was so large we had a hard time finding our seats.
- 4. Once we found our seats, we ordered delicious hot dogs.
- 5. The hot dogs were so hot they burned our mouths.
- 6. To cool our mouths down we ordered some ice-cold lemonade.
- 7. By the time we finished our tasty lemonade the game had started.
- 8. To the left and right of us, fans were eager for the first pitch of the game.
- 9. As the game went on the noisy fans never calmed down.
- 10. The players were just as happy about the game as the fans were.
- 11. I have never experienced such a lively game in my life.
- 12. My favorite part of the game was the foul ball that I caught with my old glove.
- 13. My dad bought me fluffy cotton candy to celebrate my great catch.
- 14. That game was one of the best baseball games I ever saw.



Friendly Adjectives

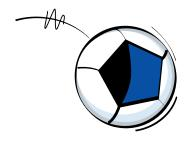
DIRECTIONS:

Circle the adjective in each sentence. Underline the noun that it describes.


EXAMPLE:

The joyful children had fun at the park.

In this example, the word "joyful" is an adjective. It describes the noun, "children." Note: There may be more than one correct answer.



- 1. Rusty and Lola went to the big park to play.
- 2. Lola decided she was going to push Rusty on the swing even though it was heavy.
- 3. Rusty was delighted with how high he was swinging.
- 4. He became bored with the swinging and wanted to do something else.
- 5. Lola was quick to stop the fast swing so they could go play some more.
- 6. They decided to climb the giant play area to the very top.
- 7. At the top of the play area they could see active children all around them.
- 8. Lola and Rusty where anxious to get down to play with the friends they saw.
- 9. The two found their funny friend, Billy, playing soccer.
- 10. Rusty, Lola and Billy passed the round ball between each other.
- 11. Rusty gave the ball a hard kick and it went flying through the air.
- 12. The ball landed on the other side of a tall fence where they could not reach it.
- 13. Luckily, a helpful adult was there to throw the ball back so they could continue to play.
- 14. When it was time to go home the three kids were exhausted from their active day.



Complimentary Adjective Jumble

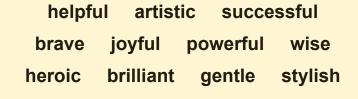
Complimentary adjectives are used to describe something positive about a person, place or thing.

DIRECTIONS:

Find complimentary adjectives from the word bank for the following sentences.



1. The _____ owl helped the small bird.



4. The _____soldier jumped from the plane.



2. The _____ puppy was always smiling.



5. The _____ man painted the Mona Lisa.



3. The _____baker sold a lot of bread.



6. The _____ kitter liked to have his head scratched.

Adjectives Word Search

Find each adjective from the list in the puzzle grid.

D	F	0	Р	F	G	K	R	Т	М	٧	Р	G	S	Q
R	V	Н	М	L	L	S	0	U	R	F	В	Т	Н	М
W	S	Ε	S	Α	R	W	Χ	Q	U	Ι	Ε	Т	V	U
0	0	L	М	Т	Н	Ε	F	Ε	S	С	G	Υ	J	М
Q	F	U	Р	S	G	Е	Χ	В	M	Q	С	Z	W	U
0	Т	L	М	U	Р	Т	F	Ε	S	С	0	Y	J	G
Н	F	F	В	Е	Α	U	Т	Ι	F	U	L	Z	Χ	L
Q	Р	Α	L	Z	M	Ε	R	S	0	L	D	Y	S	Υ
Н	0	Т	Р	U	Н	N	٧	Р	Е	С	S	Q	Q	J
Р	F	G	K	S	G	K	Χ	В	L	F	F	S	U	U
0	K	S	Т	Ι	N	K	Y	Е	S	Ε	G	Y	Е	М
S	С	Ε	F	В	Υ	Ε	L	L	0	W	G	R	Ε	М
W	Α	R	0	U	G	Н	Χ	Т	F	С	Υ	G	K	U
Т	W	S	Р	U	Н	N	V	L	0	U	D	Q	Υ	J

BEAUTIFUL	НОТ	QUIET	SOUR	SWEET
COLD	LOUD	ROUGH	SQUEEKY	UGLY
FLAT	PURPLE	SOFT	STINKY	YELLOW

Adjectives All About ME

Underline the adjectives that best describe you.



DIRECTIONS:

Unscramble the adjectives. Then circle the adjectives that best describe your style of clothes.

tirbgh	trendy	baggy
ggbay	great	dressy
clusaa	bright	casual
nyetrd		
tagre		
ydsers		

Fill in the blanks using an adjective that describes you.

My closet is full of		clothes.
Today, I am wearing a		shirt.
My family thinks I'm		·
I have	hair.	
т1.		

Adjective Acrostics

Acrostics are poems where the letters of one main word serve as the beginning letters for other words that describe the main word. For this exercise, vertically write the names of two people you know, then use the letters of their names to find adjectives that describe them perfectly. Then write one about yourself!

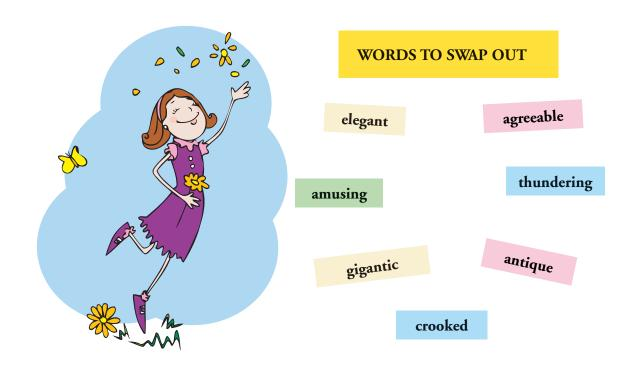
EXAMPLE:	
For someone named Erin:	For someone you know:
<u>Entertaining</u>	
<u>Regal</u>	
<u>Inventive</u>	
<u>N</u> onchalant	
For someone else you know:	For yourself:

Sentence Dress-up

DIRECTIONS:

Read the sentences below. Then, use the list at the bottom to swap out a more exciting adjective for the one underlined in the sentence.

The bride looked fancy in her wedding dress.
The tree was bent.
My dad has an old car
A big bear chased me all the way home
When the tree fell, it made a loud sound.
Our new teacher is very nice
The clown's tricks were very funny.

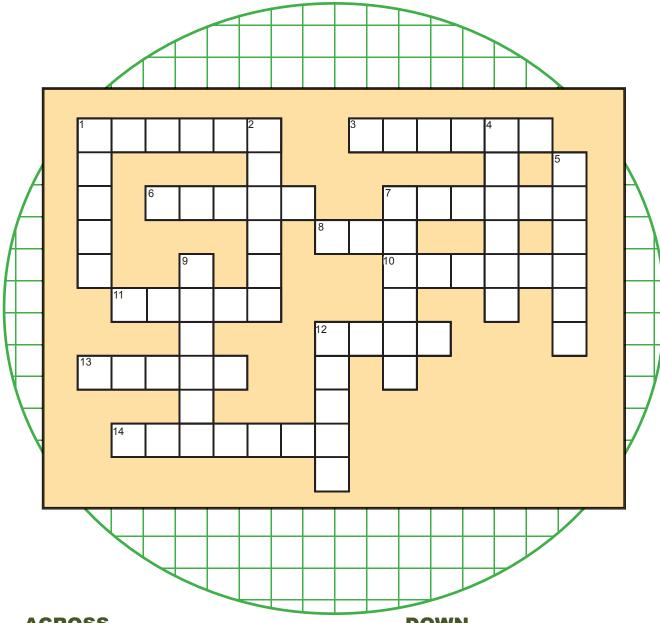


Adding Details With Adjectives

You can make sentences more interesting by adding adjectives. Think of an interesting adjective for each of the underlined nouns in the sentences below. Write the adjective in the blank.

The <u>scared</u>	boy_ ran down the dark	street .
1. I gave my	sister	candy.
2. The	monkey climbed the	tree.
3. The	<u>pirate</u> found the	treasure.
4. Eva bought a	<u>doll</u> from the	store.
5. The	<u>fireman</u> rushed into the	house.
6. The	boys saw the	dogs.
7. He took the	<u>road</u> that ran along the	river
8 The	apple was on the	plate.

Adjective Crossword Puzzle



ACROSS

- 1. Known by lots of people, like a celebrity
- 3. Hard but brittle, like a tortilla chip
- 6. Water is liquid; ice is _____.
- 7. Completely quiet
- 8. Wide
- 10. Old, bad-smelling, and moldy
- 11. Covered in something wet, like a toad's skin
- 12. The opposite of short
- 13. Full of good flavor
- 14. Wanting to know lots of answers

DOWN

- 1. New and sweet, like a tasty fruit
- 2. Thin
- 4. Beautiful
- 5. Having a strong, unappealing smell
- 7. The opposite of weak
- 9. Not sweet or sour
- 12. The opposite of tight

Adjective Word Scramble

Unscramble the following letters to make words that are adjectives. Some of the letters of the adjective are marked with special symbols. Group those letters together. When you unscramble those groups they will make adjectives to put in the sentence below.

TPYRET	<u> </u>
ENGRE	
IQEUT	*
LYEMLS	
RADK	
ASEGRY	
OURS	*
ODUL	
GNACRHIS	
	• *
*	
771	
	dog drank the water
in the	yard.

Silly Story

Let's write a silly story!

Write 10 adjectives below. They can be any adjectives you like.

1.	0		
2	7		
3	8		
4	9		
5	10		
Now it's time to finish the silly story. same number. Then read your story a	/	pove in the blank	with the
My F	First Day at School		
On my first day of school, I felt	I wall	ced into my	2.
classroom and saw my	teacher. I sat in n	4.	desk
and took out the	book. There were		
and took out the5.		6.	
students in my class. They were writing v	vith	pencils. W	'e learned
aboutlio	ns and9.	frogs.	
I thought it was a10.	day!		

Hyperbole 101

A **hyperbole** is a figure of speech, an exaggerated statement not meant to be taken literally. It's usually used for emphasis or effect; to show a feeling, reaction or effort.

EXAMPLES:

I'm so tired I could sleep for a year.

My backpack weighs a ton.

She could play that song in her sleep.

COMPARISON:

I'm so tired I could sleep for a year.

In reality you would not actually sleep for a year. (That's 8,760 hours!) But when you are really tired? You can express that to someone by being descriptive.

My backpack weighs a ton.

One ton = 2,000 lbs. or about 907 kg.

Things that weigh one ton: a car

a really big bull a Clydesdale horse

a tree

In this exagerration the person making the statement feels like their backpack is very heavy.

She could play that song in her sleep.

This one sounds more like it could be true; some people do walk and talk in their sleep afterall. But, this statement is just expressing that the person playing the song has learned it so well she has it memorized, or it is now easy for her to remember and play.

Now that you know more about hyperboles, try out some of your own!



The world is overflowing with plain sentences! Help Captain Hyperbole bring excitement to your writing with the power of exaggeration.

DIRECTIONS:

Use the words in the box below to finish each of these hyperbolic statements.

EXAMPLE:

My TV is older than the dinosaurs.



two seconds million stick forever eternity mountain horse mile peanut thousand ton

The man was so hungry he could eat a	
I have a things to do today.	
Her brain is the size of a	
He is as skinny as a	
It took him to drive here.	
"I told you this story a times!"	
They've got a of money.	
He had a of homework due the next day.	
Her smile was so big, you could see it from a av	vay!
I've been waiting in line for	
She lectured me for an	



Make Writing Interesting!

The world is overflowing with plain sentences! Help Captain Hyperbole bring excitement to your writing with the power of exaggeration.

DIRECTIONS:

Use the words in the box below to finish each of these hyperbolic statements.



The batter missed the ball by a mile.

billion world fly river wind hundred buckets year ton moment

I am so happy I may!
These books weigh a
Carrie has been waiting for dinner for a
She had a questions for the teacher.
My mother told me a times to close the door.
The child cried a of tears.
He'll be back in a
It's raining outside.
The horse ran faster than the
David is the nicest person in the .



Your Exciting Time

Think about an exciting time that you shared with a family member, such as going camping with Grandpa, going to a concert with Mom, or visiting an amusement park with your cousin. Write your special moment on the line.

ne line.		
My exciting moment is:		
Now draw a picture about your exciting moment. When you've finished your picture, go to the next page to write about it.		

Your Exciting Time: Write About It

It's time to write about your exciting time. Remember the picture that you drew. Write some details about your exciting moment in the box.

Tip: Try to create pictures in your mind of what you saw, smelled, touched, heard, tasted, or how you felt. Then, use words to help the reader know how exciting it was!

Write a paragraph (or several sentences) about your exciting moment using the supporting details that you wrote in the box.

