
## Count, Sort, & Classify



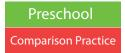


### **Table of Contents**

#### **Count, Sort and Classify**

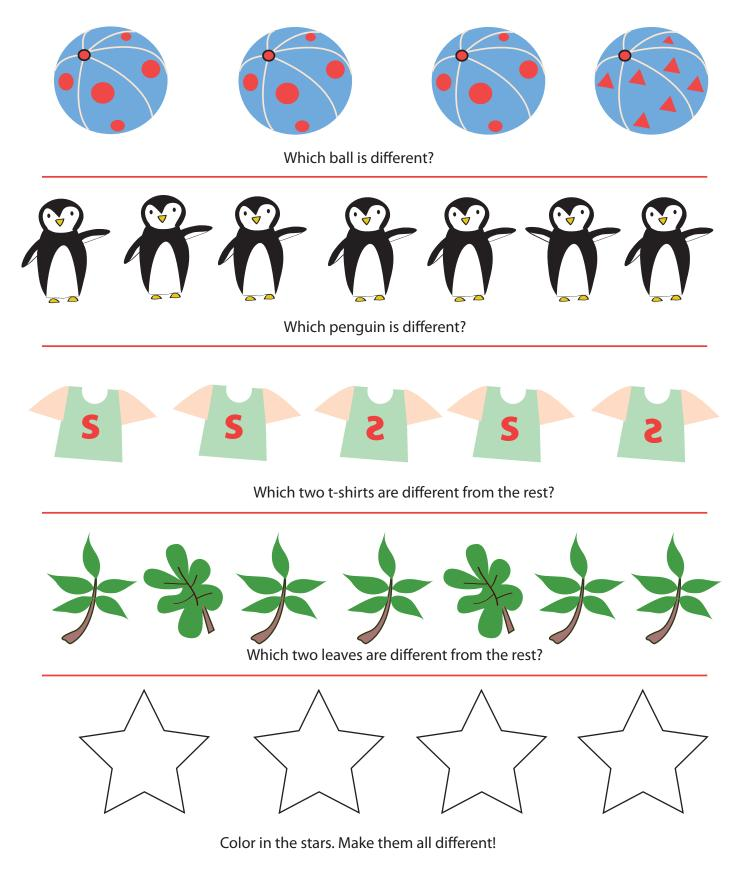
What a Difference Match the Pairs of Socks Count and Classify! #1 Count and Classify! #2 Count and Classify! #3 Count and Classify! #4 Preschool Categorizing #1 Preschool Categorizing #2 Preschool Categorizing #3 Preschool Categorizing #3 Preschool Categorizing #4 Sailboats Match Up Fruits and Veggies Planting Vegetables in the Garden Match the Animal to its Shadow Shape Mix-Up

Certificate of Completion



## What A Difference

Look at the pictures below and draw a circle around the correct picture.



#### Match up all the pairs to find the one odd sock

























C

O
















Look at the toys and answer the questions below.



#### How Many?

Have wheels?	
Don't have wheels?	
Make music?	
Are animals?	
Are not animals?	
Are for the water?	

Look at the furniture and answer the questions below.



Look at the animals and answer the questions below.




Look at the food and answer the questions below.






Cut out the squares below. Then sort into the correct category box.



Animal	Food




Cut out the squares below. Then sort into the correct category box.




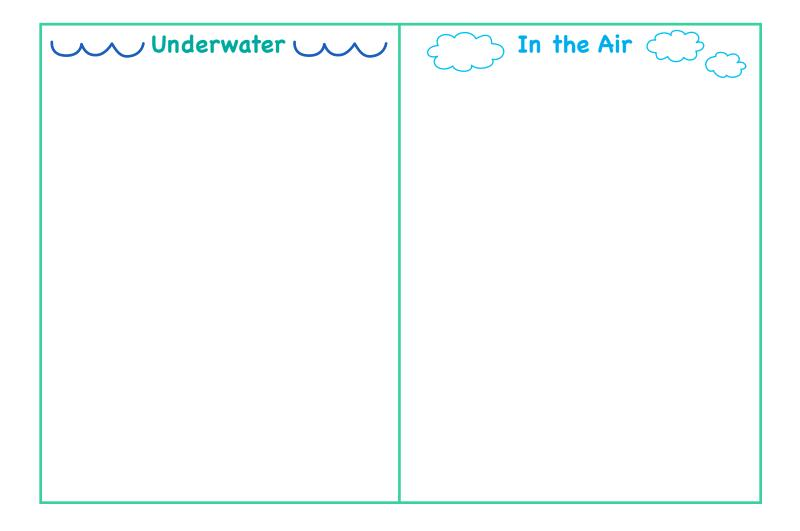
Fruit	Flowers



Cut out the squares below. Then paste them into the correct box.










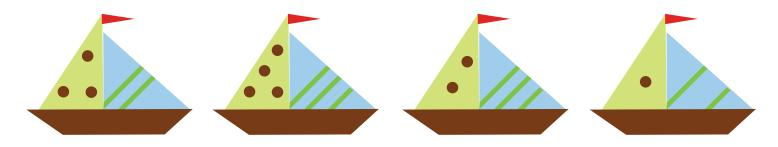
Cut out the squares below. Then paste them into the correct box.



Insect	Animal





These sailboats are a little different. Can you tell what is different about them?



## Fruits and Veggies

Some of these things don't belong with the others. Can you find them? Say the name of each picture. Circle the one that doesn't belong.







#### Planting Vegetables in the Garden

Color all the vegetables. Then cut them out with the help of a parent. Next sort them and paste each kind of vegetable in a row to plant your own vegetable garden.

**Parent Tip**: Talk about how plants grow & stages of planting. Ask the child to name more vegetables.





# Shape Mix-Up

Oops! These shapes are all mixed up. Can you put them back together? Cut out the pictures and match them to make a circle, square, triangle, and star.

